

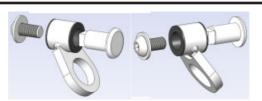
ASSEMBLY INSTRUCTIONS

NM280-GB

10/11/17

PAIR OF TRUNNIONS KIT FOR HARNESS BELT M'13

2830/20



KEEP THIS DOCUMENT

Warning:

This equipment should be installed by a qualified individual.

Using this equipment for purposes other than those originally intended is not allowed.

Recommendations:

As shown in French Standard NF S52-400 the following is recommended:

- keep these instructions for subsequent reference (inspection, maintenance, etc.).
- periodically carry out predictive maintenance.
- depending on how much it is used, have the equipment serviced yearly or every few years.

Case of use:

Kit to be assembled on harness belt (Ref. 2830).

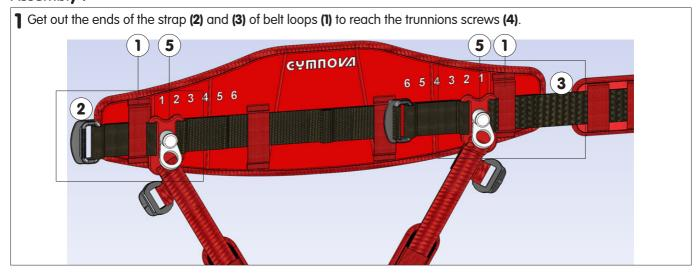
Packaging:

1 Package (**Réf.: 2830/20**) -> Weight: 0,20kg

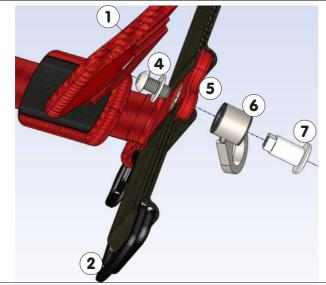
Dimensions: 160 x 100 x 100 mm

Volume (m³): 0.002 m³

Assembly:



2 Remove the old system: dismount the screw (4) by keeping the support plate (5). Replace all: the trunnion (5) and its axis (6), not forgetting the bearing washer of screw (4). Tightenning each system, before remount the ends of the strap (2) and (3).





Constantly aiming to improve our products, we reserve the right to make changes to the equipment and dimensions without further discussion.